

#### Resistance Genes Measurement

Noelle Noyes





## The Resistome

A new way to measure AMR

## A brief history of AMR measurement

#### Culture



### A brief history of AMR measurement

<u>Culture</u>

<u>PCR</u>






#### A brief history of AMR measurement

Culture

PCR PCR

**Metagenomics** 





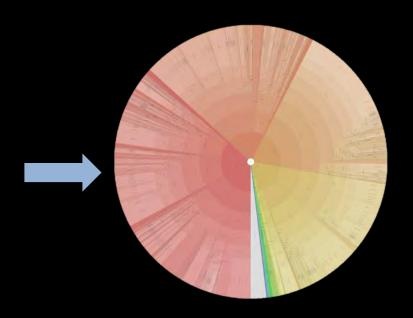
### The tool



#### The measurement

125:C3MBUACXX:2:1101:1533:1963 1:N:0:CGATGT AATTTTCTCGGCGCTGGCCCATGCCAATGTCAACATCAGAATGAT


FFFFFFFBFIFFFBBK-BFFFFFIFIIFFFFIIIIFFFFFBFFFFFI 125:C3MBUACXX:2:1101:2032:1948 1:N:0:CGATGT GAGAATTGGAGCGTTATTTTAAAACGTTTTTTCGATGATGCTCGT




### What can we do with this?

2 case studies:


#### Case Study #1



# No differences in resistome between treated and control pens



## Big change in resistome over time, in both groups



#### Key Takeaway:

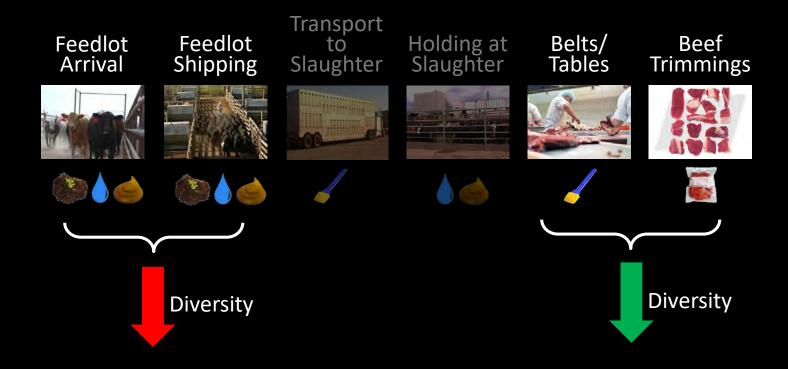
We need to understand antimicrobial usage within the larger context

#### Case Study #2

Feedlot Shipping Slaughter Holding at Slaughter Tables Trimmings

| Image: Comparison of the compariso

## Reduced diversity can have different meanings in different contexts...



#### Key Takeaway:

We need to develop a deeper and more practical understanding of the resistome as a measurement of AMR

#### Conclusion:

Measuring environmental AMR is (relatively) easy...

...understanding what the measurements <u>mean</u> is hard...

and that's where we need strong partnerships and diverse collaborations