

Convening + Uniting + Transforming

## Efforts to Further Comprehensive, Team -Based Primary Care & to Address Social Needs

ANN GREINER PRESIDENT AND CEO



## MISSION

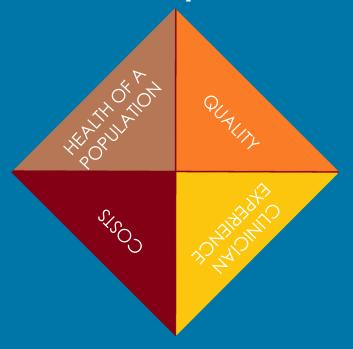
**Promote Robust** 

**Primary Care** 

to Achieve the

Quadruple Aim

## **Quadruple Aim**



2 primary care collaborative

# Bistory of Primary Care Collaborative

Initial partnership between employers and physician specialty societies (2006)

PCPCC launched
 2007 PCMH Joint Principles

Advocacy with plans, states and Federal government spurred widespread adoption of the PCMH
42% of practices with PCPs are in a PCMH (2018, AMA)

• PCPCC became PCC in 2019

#### Vision for Primary Care Updated ( 2 )

2017: Shared Principles Issue They updated the 2007 PCMF **Principles** 

350 Signatories to Date



CENTERED







& EOUITABLE

**TEAM BASED &** COLLABORATIVE

### Shared Principles of Primary Care





ACCESSIBLE



HIGH VALUE



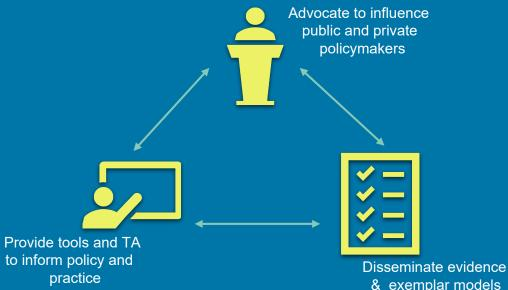
#### 

Evidence and Changing Practice Arrangements Shape 2017 Shared Principles

- Team -based not just the physician -patient relationship
- Equity and the influence of social factors
- Value is a stand -alone principle

Shared Principles shape the PCC's policy/advocacy, education, and research agendas.

### 0 **PCC Levers to Achieve Mission** and Vision





& exemplar models



#### The Impact of Primary Care Practice Transformation on Cost, Quality, and Utilization

A SYSTEMATIC REVIEW OF RESEARCH PUBLISHED IN 2016

Patient-Centered Primary Care Made possible with

2017 PCC Evidence Report Synthesizes Research Literature



August 2018 PREPARED BY Patient-Centered Primary Care COLLABORATIVE

Milbank Memorial Fund

2018 PCC **Evidence Report** Examines Contribution of PCMH to ACOs

7

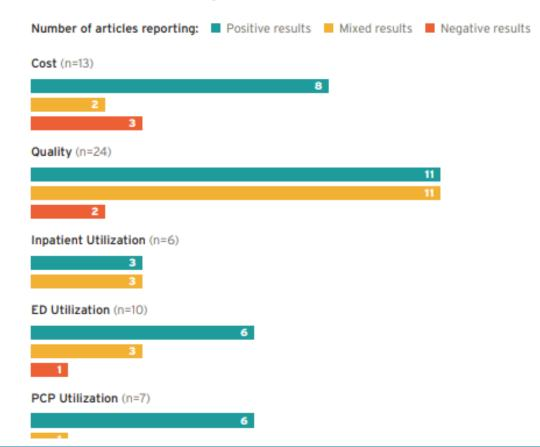


PCMHs Improve Value

8 primary care collaborative

#### FIGURE 1.3

#### Impact of PCMH on Cost Quality and Utilization 2016-2017: Summary of Peer-Reviewed Articles



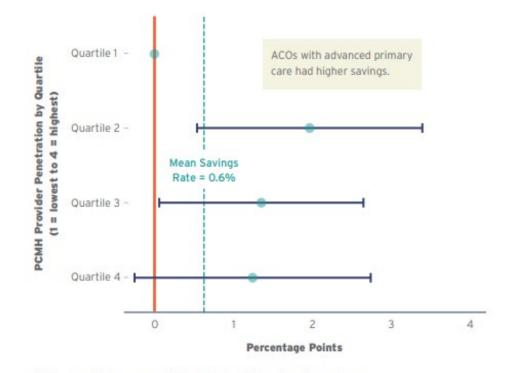


## ACO Success Linked to PCMH

primary care collaborative

9

#### FIGURE 1.4 Impact of PCMH Physicians on ACO Success




ACO = accountable care organization; PCMH = patient-centered medical home.

We used cross-sectional variation across ACOs that participated in the Medicare Shared Savings Program in 2014 to estimate the associations between the PCMH primary care physician share in the ACO workforce and ACO savings.

This figure shows that the savings rate difference was 1.6% higher for quartile 2 compared to quartile 1 and 1.3% higher for quartile 3 compared to quartile 1. See pcpcc.org/2018EvidenceReport for more details.



## PCMH Enhanced Primary Care But



### • The Model is **Underpowered:**

- Most prim ary care practices paid under FFS
- In sufficient in vestment in primary care/PCMH
  - ✓ Team -lets
  - ✓ Care is not truly comprehensive
- Lack of a lignment across the medical neighborhood

## Primary Care Practices Moving (Slowly) to Comprehensive Payment

- *Health Affairs*study shows that primary care practices:
  - Need to be at 63% capitation to fund team and non -visit care
  - Nearly all PC practices with < 23% capitation will lose \$ with capitation
- Proportion of physicians reporting some capitation revenue is 24% (AMA, 2018), falling slightly since 2014
- Overall 70% of physician revenue remains FFS (60% for PCPs in PCMH and ACO arrangements)

## ONS Primary Care Efforts: Potential Game Changers?

- Increasing Medicare primary care E&M codes baseline for future APMs effective 2021
- CMMI primary care models: largest investment to date
  - CPC + (2017) implementation midpoint; evaluation pending
    - 3,000 practices, 18 sites; 15.2 M patients
- Primary Cares models rolled out in April 2019
  - Primary Care First (2)
  - Direct Contracting (3)



### Primary Care First RFA

Model implementation begins in January 2021

For most practices, the majority of revenue would come from prospective (capitated) payment + risk -based performance payment + visit fee •Prospective payment risk adjusted (4 levels) •Performance payment: up to 50% upside and 10% downside •Preserve payment for face -to -face visits

#### **Initial Assessment**

- Applaud commitment to experimentation, movement toward comprehensive payment
- However, lack of payer alignment and sparse performance measures potentially problematic
- Bottom line: Is there enough investment in the model to attract enough practices ?

13



CMS: BEYOND PRIMARY CARE ACO Models

- Accountable Care Communities
- Addressing Social Needs through Existing Programs

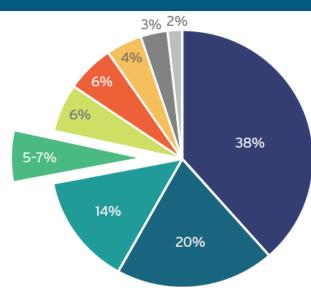
✓Medicare Advantage Plans ✓Medicaid Waivers



### Inadequate investment in primary care

#### Health Care Spending

- Hospital care
- All other physician and professional services
- Prescription drugs and other medical nondurables
- Primary care
- Nursing home care
- Other health, residential, and personal care
- Dental services
- Home health care
- Medical durables







## 2019 PCC Report on Primary Care Spend

- Funded by Milbank Memorial Fund
- Research Partnership with the Graham Center

16 primary care collaborative

### **Investing in Primary Care**

A STATE-LEVEL ANALYSIS

July 2019

PREPARED BY

Patient-Centered Primary Care COLLABORATIVE

> GRAHAM CENTER

Made possible with support from the Milbank Memorial Fund



## PCC Report Methods

17 primary care collaborative

Data: 2011 - 2016 Medical Expenditure Panel Survey (MEPS): primary care spend

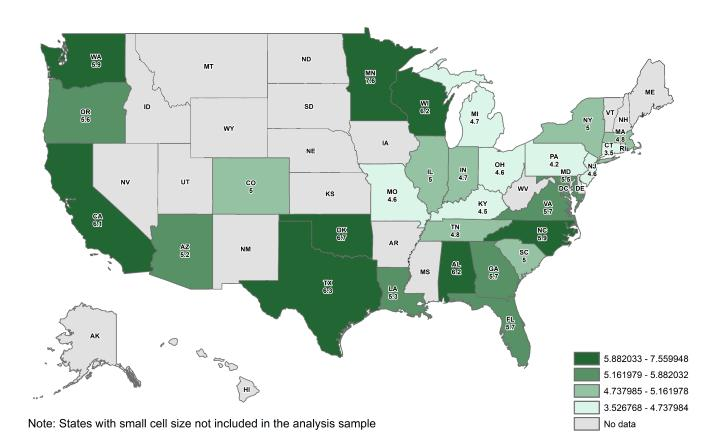
### PC Spend: U.S. + 29 states; public/private payers

- PC Narrow PCP (FPs, GPs, Peds, Geriatricians, Internists)
- PC Broad PCP, NP/PAs, Psychiatrists, MH non -physicians, and OB -GYN

### Health Outcomes

- Any ED visit
- Any hospitalization
- % Ambulatory -care sensitive hospitalizations

#### Percent PC Spend Variation Across States (Narrow Definition)

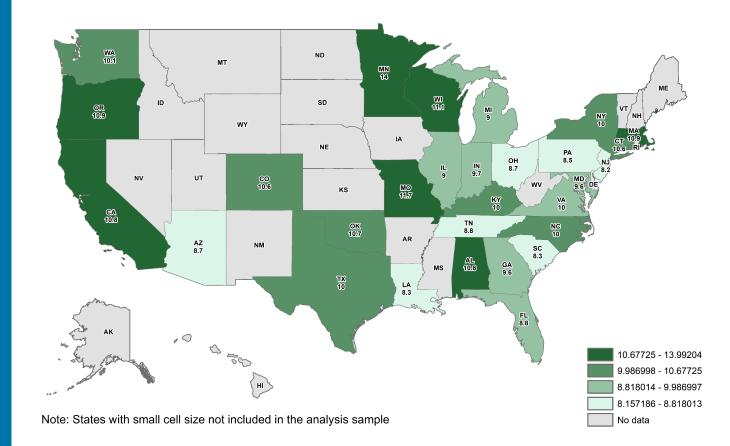


	State	PC Narrow
	National	5.6
	AL	6.2
	AZ	5.2
	CA	6.1
	СО	5.0
(	<mark>CT</mark>	<mark>3.5</mark>
	FL	5.7
	GA	5.7
	IL	5.0
	IN	4.7
	KY	4.5
	LA	5.3
	MA	4.8
	MD	5.5
	MI	4.7
	MN	<mark>7.6</mark>
	MO	4.6
	NC	5.9
	NJ	4.6
	NY	5.0
	ОН	4.6
	OK	6.7
	OR	5.6
	PA	4.2
	SC	5.0
	TN	4.8
	ТХ	6.3
ľ	VA	5.7
	WA	5.9
ľ	WI	6.2

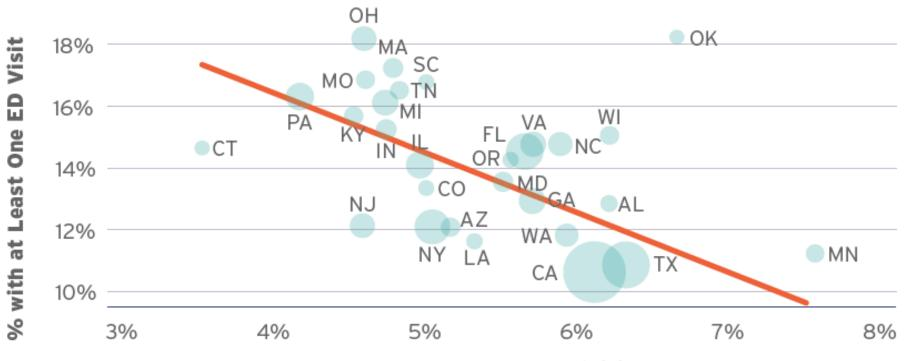
DO 11

State	PC Broad	
National	10.2	
AL	10.8	
AZ	8.7	
CA	10.8	
CO	10.6	
СТ	10.6	
FL	8.8	
GA	9.6	
IL	9.0	
IN	9.7	
KY	10.0	
LA	8.3	
MA	10.9	
MD	9.6	
MI	9.0	
<mark>MN</mark>	<mark>14.0</mark>	
MO	11.7	
NC	10.0	
<mark>NJ</mark>	<mark>8.2</mark>	
NY	10.0	
ОН	8.7	
OK	10.7	
OR	10.9	
PA	8.5	
SC	8.3	
TN	8.8	
тх	10.0	
VA	10.0	
WA	10.1	
WI	11.	

#### Percent PC Spend Variation Across States (Broad Definition)



### PC Spend-Narrow vs. Percent with at Least One ED Visit in Last 12 Months

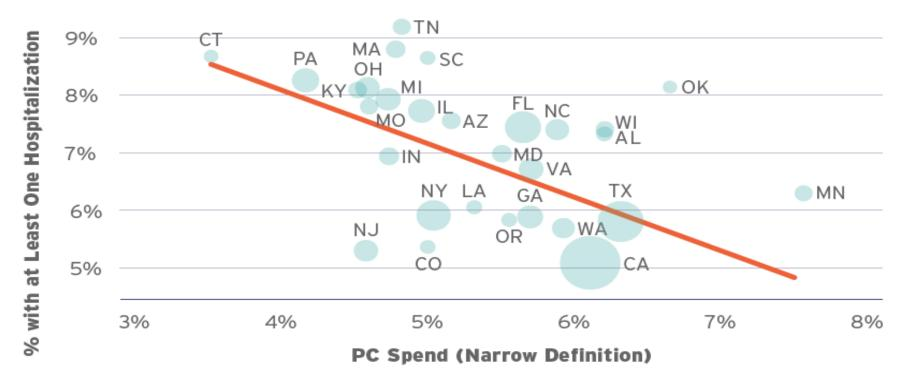




R = -0.58. Note: Size of circles represents the population size of the state.

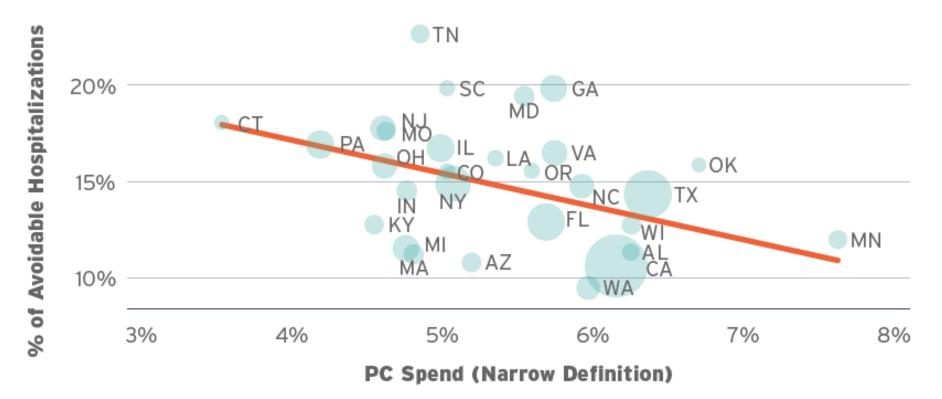
FIGURE 2.4

### PC Spend-Narrow Vs. Percent with at Least One Hospitalization in Last 12 months



R = -0.58. Note: Size of circles represents the population size of the state.

### PC Spend-Narrow Vs. Percent Avoidable Hospitalization



R = -0.44. Note: Size of circles represents the population size of the state.



- Self-reported data recall and reporting bias
- Based on non -institutionalized and civilian population
- Some expenses imputed based on costs by region, payer, gender, age
- PC spend not adjusted for payer, health of the population and other confounders



## Study Bottom Line

- PC Spend is lower in the U.S. (5 -7%) when compared to OECD nations (9 19% with an average of 14%)
- 2. PC Spend varies across states and across payers
- 3. Data suggests higher PC spend is associated with lower inpatient and ED utilization
- 4. Research has direct implications for policy

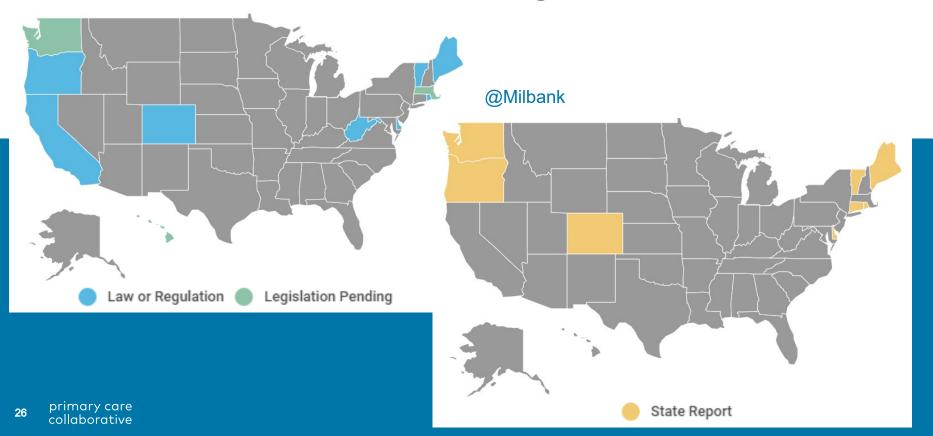
## Growing State Momentum

- To date, 13 states have introduced/passed legislation related to primary care investment
- 6 states passed legislation in 2019 CO, DE, VT, ME, WA and WV – focused on reporting primary care spending levels to achieve more comprehensive PC
- 3 states have set targets for primary care spending in legislation w/out growing total cost of care
  - Rhode Island 10.7% Connecticut 10%
  - Oregon 12%



## 0

## State PC Investment Legislation





## Growing Evidence Base

27 primary care collaborative

"The Impact of Primary Care: A Focused Review," Leiyu Shi. *Scientifica* (Cairo). 2012.

"Im plem entation of Oregon's PCPCH Program : Exem plary Practice and Program Findings," Portland State University, 2016.

Quality and Experience of Outpatient Care in the United States for Adults with and Without Primary Care. David M. Levine et al. Jama Internal Medicine January 28, 2019.

"Health Care Spending Slowed After Rhode Island Applied Affordability Standards to Commercial Insurers," Aaron Baum et al. *Health Affairs*February 4, 2019

"Association of Primary Care Physician Supply with Population Mortality in the U.S., 2005 – 2015," Seth Berkowitz, et al. *Jama Internal Medicine.* February 18, 2019



Raising the Visibility About the Importance of Supporting **Advanced Primary Care** 

#### Prioritising primary care in the USA

Although the USA spends more on health care despite However, an increasing proportion of Americans has having worse outcomes than other high-income nations. been moved into high-deductible health plans (HDHPs: one area where it underinvests is primary care. Research 43% in 2017 vs 15% in 2007) that make accessing has shown that higher levels of spending on primary care primary-care services more difficult. In traditional lead to improved patient outcomes and lower overall health insurance plans, visits to primary-care doctors health-care costs. On July 17, 2019, the Patient-Centered are available for a small co-payment, but in an HDHP, Primary Care Collaborative (PCPCC) issued the first report payment for any health services-including primary to look at primary care spending by state, including care-is entirely paid by the patient until they have spent spending from across different types of payers: commercial more than their annual deductible. In 2018, the average insurance companies, government-provided insurance HDHP deductible for an individual was nearly US\$1500, (Medicare and Medicaid), as well as the uninsured. Because or nearly \$2800 for a family. The end result is that even of the limitations of survey data originally designed to people with access to health insurance might not be estimate national and not state-level usage, their report able to afford primary care visits unless it's absolutely compares primary care spending in the 29 largest states, necessary. Meanwhile, the number of primary care representing 88% of the US population.

and paediatrics, whereas the broad analysis expanded 480 000 primary care physicians in the USA in 2019. psychologists, as well as social workers). The report found that the highest level of primary care for-service payment structures towards accountability

the PCPCC broad definition (5-6% narrow), which more spending in the USA. closely accords with the OECD measurement of primary The PCPCC report gives only a snapshot of primary accounting for 26% of primary care spending according The report highlights the need for a standard definition ation between increased primary care spending and fewer programmes, states, and nations. Access to primary care USA sectorpations

doctors in the USA has been declining, with only 20% of One of the persistent problems with looking at primary new clinicians entering primary care fields. Primary care care spending is that the definition of primary care doctors face heavy workloads, lower pay than other remains vague. The PCPCC analysis defined primary specialties, and large bureaucratic overhead. A report by care using two standards: narrow and broad. The the Association of American Medical Colleges estimated narrow definition of primary care included expected that by 2032, the USA would face a shortage of up to categories like general practitioners, internal medicine, 55200 primary care doctors, compared with about

that definition of primary care to include obstetrics Ten states have begun taking steps to increase primary and gynaecology, visits with nurse practitioners and care spending by moving primary health-care services physicians' assistants, and behavioural health services towards patient-centred medical home initiatives and (including mental health services like psychiatrists and accountable care organisations, care delivery models that reorient financial incentives for care away from fee-

spending in the USA-in Minnesota, where 14% of health- for patient outcomes. Although these programmes have For the PCPCC report set care spending is dedicated to primary care-is equal shown promise in keeping down costs and delivering to the average primary care spending in Organisation superior health outcomes, they have also proven Forthe OECD bird on http:// for Economic Co-operation and Development (OECD) unpopular with hospital systems and physicians and still care htm countries. The overall US average was only 10-2% using account for only a small percentage of total health-care to the attempt and the state of the 2020 see https://www.

health-spacele.gov/2020/toe care. The report did not find substantial regional patterns care spending in the USA at a time when many policy Health Services but shows that primary care use is unevenly distributed makers at the state level have been looking to shift health for more from the CDC on high across age, with care for children younger than 5 years care back to a more primary care-focused approach. glass we https://www.clk.pow/ to the narrow definition. The report also found an associ- of primary care to better benchmark progress across For more or primary care in the

healthaffairs centdo/b/ \$3777 emergency department visits and hospital admissions. improves health outcomes and lowers health-care costs, https://www.admissions. The proportion of Americans with access to a primary but in the USA, patients are too often driven to wait for Forthe AAMC report we care provider has not changed substantially in nearly care until costs, physical and financial, are much greater to the standard substantially in nearly care until costs, physical and financial, are much greater to the standard substantially in nearly care until costs, physical and financial, are much greater to the standard substantial sub eleases/article/2019-workford 20 years, 76-4% in 2015 compared with 76-8% in 1996. than need be. ■ The Loncet









#### RELATED TOPICS:

PRIMARY CARE | COSTS AND SPENDING | PAYMENT MODELS | PAYMENT | ORGANIZATION OF CARE LCOST REDUCTION | SYSTEMS OF CARE | PATIENT-CENTERED MEDICAL HOMES | FEE-FOR-SERVICE | VALUE

#### The Importance Of Primary Care-And Of Measuring It

Hoangmai Pham, Ann Greiner

AUGUST 6, 2019

10.1377/hblog20190802.111704



#### 🖋 TOOLS < SHARE

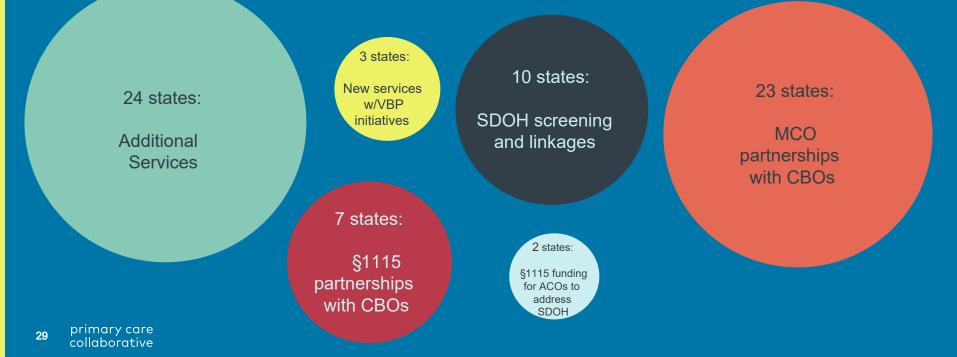
When it comes to US health care, the adage of "you get what you pay for" does not apply. The US spends more on health care than any other country, but we have lower-quality care and worse outcomes than many nations that spend considerably less.

This disconnect stems from how we spend our money. Research confirms that advanced primary care, such as patient-centered medical homes and other accountable care models, help fulfill the "guadruple aim"; high-guality care, better health, lower costs, and improved experience for clinicians and staff in the delivery of care.

Despite this understanding, the best available estimates indicate that the percentage of health care spending devoted to primary care in the US is an anemic 5 percent to 7 percent. In a recent study, RAND Corporation researchers estimated that just 2.12 percent to 4.88 percent of total Medicare fee-for-service medical and prescription drug spending goes toward primary care. High-performing health care systems in other countries spend double or triple that amount.

# State Innovations: Primary Care + Community Services

• According to a 2018 report by the National Association of State Health Policy (NASHP), 30 states are addressing at least one social need through their Medicaid programs.





Examples of State Efforts to leverage PC and community services Coordinated Care Organizations (CCOs) have the latitude to pay for flexible services and incentivize upstream health promotion through an 1115 waiver. Some of their measures include:

- Effective contraceptive use
- Cigarette smoking
   prevalence
- Childhood obesity

### California:

California Accountable Communities for Health Initiative (CACHI) was started through several state policy initiatives such as an 1115 waiver.

Conditions focused on include:

- Asthma
- Cardiovascular disease
- Diabetes
- Depression
- Trauma
- Substance use disorders



Examples of State Efforts to leverage PC and community services

#### North Carolina:

"Healthy Opportunities Pilot" through an 1115 waiver includes enhanced case management for needs related to housing, food, transportation, and interpersonal safety

Figure 1

North Carolina Healthy Opportunities Pilots Eligibility Criteria and Services

Health Risk Factors	Social Risk Factors	Pilot Services
<ul> <li>Adults with two or more chronic conditions or repeated emergency room use or hospital admissions</li> <li>High-risk pregnant women</li> <li>High-risk infants and children or infants and children with one or more chronic conditions</li> </ul>	<ul> <li>Homelessness and housing insecurity</li> <li>Food insecurity</li> <li>Transportation insecurity</li> <li>At risk of witnessing or experiencing interpersonal violence</li> </ul>	<ul> <li>Tenancy support; housing quality and safety; legal referrals; security deposit and first month rent; short-term post-hospitalization housing assistance</li> <li>Food support and meal delivery</li> <li>Non-emergency health-related transportation</li> <li>Interpersonal violence-related transportation, legal referrals, and parent-child supports</li> </ul>



31



Examples of State Efforts to leverage PC and community services

**Delaware:** 

Healthy Neighborhoods were established through a SIM Testing Grant and focus on four priority areas:

- Healthy lifestyles
- Maternal and child health
- Mental health and addiction
- Chronic disease prevention and management

### Washington:

Accountable Communities of Health (ACHs) were established through policy levers such as a SIM Testing Grant, state legislation, and an 1115 waiver. They are required to address at least four DSRIP measures. Areas of focus can include:

- Immunizations
- Physical and behavioral health integration
- Tobacco cessation
- Certain cancer screenings
- SUD service penetration



Artiga S, Hinton E. (2018). Beyond Health Care: The Role of Social Determinants in Promoting Health and Health Equity. *Kaiser Family Foundation* https://www.kff.org/disparities-policy/issue-brief/beyond-health-care-the-role-of-social-determ in ants-in-promoting-health-and-health-equity/

Social Determ inants of Health. *Healthy People 2020*.ttps://www.healthypeople.gov/2020/topics-objectives/topic/social-determ inants-of-health

LaPointe J. (2018). How Addressing Social Determinants of Health Cuts Healthcare Costs. *Revcyclentelligence*. https://revcycleintelligence.com/news/how-addressing-social-determinants-of-health-cuts-healthcare-costs

Green C. (2018). Better State Policy Needed to Address Social Determ inants of Health. *Revcyclentelligence*. https://healthpayerintelligence.com/news/better-needed-for-states-to-address-social-determ inants-of-health

Addressing Social Determinants of Health via Medicaid Managed Care Contracts and Section 1115 Demonstrations. (2018). *Center for Health Care Strategies*ttps://www.chcs.org/media/Addressing-SDOH-Medicaid-Contracts-1115-Demonstrations-121118.pdf

Francis D. (2019). An Evolving Roadmap to Address Social Determ inants of Health. *Commonwealth Fund.* https://www.commonwealthfund.org/blog/2019/evolving-roadmap-address-social-determ inants-health

Clary A, Kartika T, Rosenthal J. (2018). State Approaches to Addressing Population Health Through Accountable Health Models. *National Academy for State Health Policy*: ps://nashp.org/wp-content/uploads/2018/01/Accountable-Health-Models.pdf

Addressing Social Needs Through Medicaid: What Consumer Advocates Can Learn from North Carolina and Oregon. (2020). *Community Catalyst* ttps://www.healthinnovation.org/resources/publications/body/Addressing-Social-Needs-Through-Medicaid-NC-and-OR.pdf

Hinton E, Artiga S, Musum eci M, Rudowitz R. (2019). A First Look at North Carolina's Section 1115 Medicaid Waiver's Healthy Opportunities Pilots. *Kaiser Family Foundation*ttp://files.kff.org/attachment/Issue-Brief-A-First-Look-at-North-Carolinas-Section-1115-Medicaid-Waivers-Healthy-Opportunities-Pilots

33



Convening + Uniting + Transforming

## Discussion

Ann Greiner, President and CEO

- agreiner@pcpcc.org
- 202 4 17 2062
- @agreiner1
- www.pcpccc.org