

UNEXPECTED DEATH: ALASKA NATIVE AND AMERICAN INDIAN INFANTS

Telling Each Story to Save Lives Nationally

NFR-CRS Utilization

There are currently 47 states using NFR-CRS

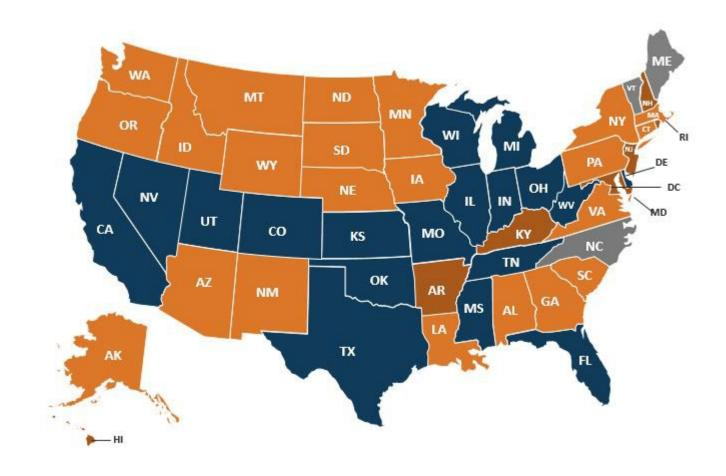
- 47 use NFR-CRS for CDR
- 18 use NFR-CRS for FIMR

Each state uses NFR-CRS differently. Some have comprehensive reviews whereas others may only use NFR-CRS in one jurisdiction.

States Using NFR-CRS for CDR

States Using NFR-CRS for CDR and FIMR

States Not Using NFR-CRS



Examples of Journal Articles and Reports

Using NFR-CRS Data





Explaining Sudden Unexpected Infant Deaths, 2011 - 2017

Sharyn E. Parks, PhD, MPH; Alexa B. Erck Lambert, MPH; Fern R.

Hauck, MD, MS; Carri R. Cottengim, MA; Meghan Faulkner, MA;

Carrie K. Shapiro-Mendoza, PhD, MPH

https://publications.aap.org/pediatrics/article/147/5/e202003587 3/180831/Explaining-Sudden-Unexpected-Infant-Deaths-2011



Sleep Related Infant Suffocation Deaths Attributable to Soft Bedding, Overlay, Wedging.

Erck Lambert AB, Parks SE, Cottengim C, Faulkner M, Hauck FR, Shapiro-Mendoza CK. Pediatrics. 2019 May;143(5):e20183408. doi: 10.1542/peds.2018-3408. PMID: 31010907; PMCID: PMC6637427.

https://pubmed.ncbi.nlm.nih.gov/31010907/



Factors Present in Unexpected AI/AN Infant Deaths

Data from NFR-CRS Researcher Data Set, Accessed June 2022

N = AI/AN infants = 866; All other races = 28,110









HX MALTREATMENT

21.9% of AI/AN infants had a history of maltreatment compared to 12.2% of all other races

OVERHEATING

8.4% of AI/AN infants had overheating indicated compared to 4.2% of all other races

BREASTFED

70.9% of AI/AN infants were ever breastfed compared to 57.1% of all other races

LOW BIRTHWEIGHT

16.3% of AI/AN infants were born weighing less than 2500 grams compared to 21.9% of all other

races

Smoke Exposure

Data from NFR-CRS Researcher Data Set, Accessed June 2022

N = AI/AN infants = 866; All other races = 28,110





DURING PREGNANCY

49.3% of AI/AN infants were exposed to smoke at any time during pregnancy compared to 48.8% all infants



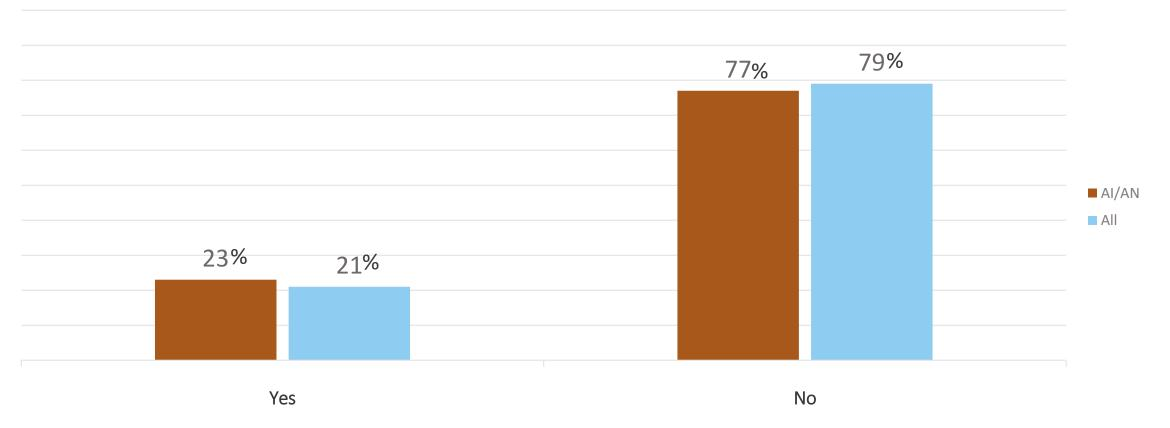
AFTER DELIVERY

60.3% of AI/AN infants were exposed to smoke after delivery compared to 49.8% all infants

Infant Placed in New Sleep Environment

Data from NFR-CRS Researcher Data Set, Accessed June 2022

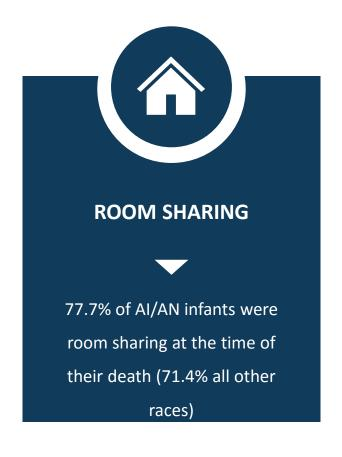
N = AI/AN infants = 866; All other races = 28,110

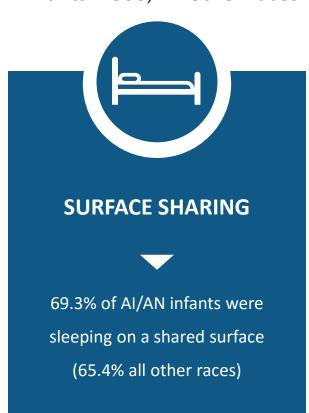


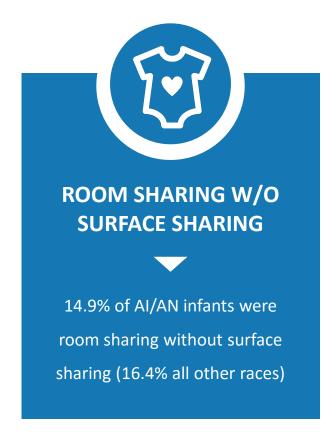
Room and Surface Sharing

Data from NFR-CRS Researcher Data Set, Accessed June 2022

N = AI/AN infants = 866; All other races = 28,110



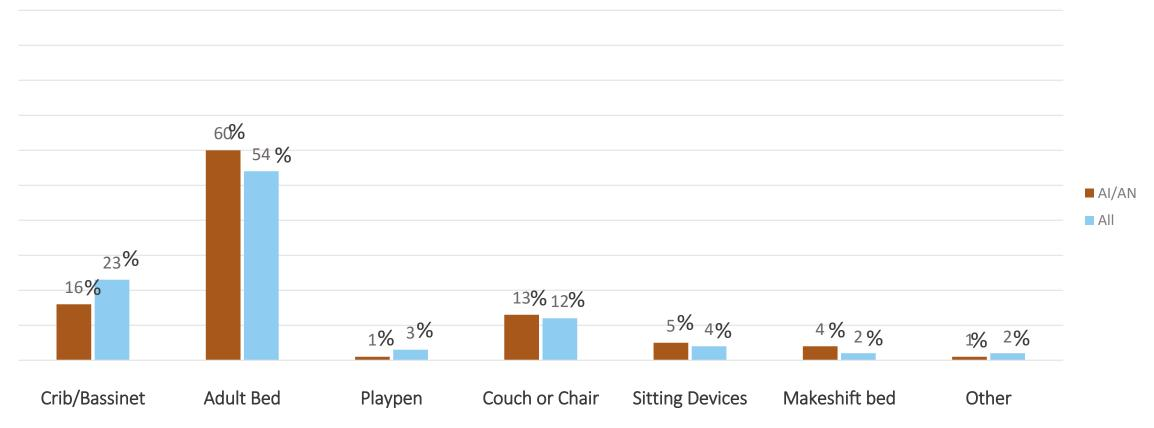




Sleep Surface (Placed to Sleep)

Data from NFR-CRS Researcher Data Set, Accessed June 2022

N = AI/AN infants = 866; All other races = 28,110





Data quality could be improved through consistent access to records needed for fatality review and funding to support data collection and entry.









www.ncfrp.org



KEY FUNDING PARTNER

FEDERAL ACKNOWLEDGEMENT

The National Center is funded in part by Cooperative Agreement Numbers

UG7MC28482 and UG7MC31831 from the US Department of Health and

Human Services (HHS), Health Resources and Services Administration (HRSA),

Maternal and Child Health Bureau (MCHB) as part of an award totaling

\$1,099,997 annually with 0 percent financed with non-governmental

sources. Its contents are solely the responsibility of the authors and should not
be construed as the official position or policy of, nor should any endorsements
be inferred by HRSA, HHS or the U.S. Government.